
| Name | Date |
|------|------|
|      |      |

Fill in the blanks.


1.





Clock \_\_\_\_\_ shows half past eleven.


2.






Clock \_\_\_\_\_ shows half past two.

3.

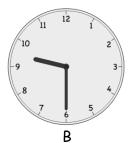




Clock \_\_\_\_\_ shows 6 o'clock.

4.





Clock \_\_\_\_\_ shows 9:30.

5.





Clock \_\_\_\_\_ shows half past six.

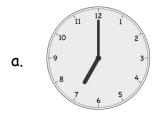
Lesson 12:

Recognize halves within a circular clock face and tell time to the half hour.



166

## 6. Match the clocks.



12

half past 7



b.

half past 1



C.

7 o'clock



d.

half past 5




## 7. Draw the minute and hour hands on the clocks.


α.








C.



d.

e.





f.





Lesson 12:

Recognize halves within a circular clock face and tell time to the half hour.




Date \_\_\_\_ Name


Draw the minute and hour hands on the clocks.

1.






2.



3.



4.





Lesson 12:

Recognize halves within a circular clock face and tell time to the half hour.

